### **Flat**







**ASKING PRICE** 

€339,000



**Boulevard Iouis mettewie 89** 1080 Molenbeek-saint-jean



140 m<sup>2</sup> livable surface



22 floor of 26 storeys



3 bedrooms









Find this property on our website!



Your We Invest advisor supports you from A to Z in all your real estate projects. Working with a We Invest real estate agency means you are personalized guaranteed professional support in the purchase and/or sale of your property.

Questions about your real estate project? We have the answers!

### **We Invest** Bruxelles-Onest



02 315 77 22



nathalie.plasman@weinvest.be bruxelles.ouest@weinvest.be



**Avenue Charles Quint 515** 1082 Berchem-Sainte-Agathe



Sales Manager IPI 512011

# Characteristics

Infos: bruxelles.ouest@weinvest.be ou 02 315 77 22 | Perched on the 22nd floor of a well-maintained building, this stunning 140 m² apartment offers a unique living experience, blending sky and nature right in the heart of the city. From the moment you step inside, you'll be charmed by its generous volumes, abundant natural light, and above all, its two magnificent terraces, each offering a distinct and equally captivating atmosphere. At the front, a breathtaking panoramic view over all of Brussels provides a living spectacle that changes with the hours of the day. At the back, a more peaceful, green setting offers a serene retreat above the city's hustle and bustle — a perfect balance between urban energy and calm. The layout of the apartment is ideal. The spacious, light-filled living room opens onto the main terrace, creating a true extension of the living space outdoors. The separate kitchen has been fully renovated with great care, fitted with high-quality materials, and also provides direct access to the terrace. The night area consists of three beautiful, well-arranged and comfortable bedrooms, an elegant bathroom, a shower room, and a separate toilet. The apartment is fitted with recent double-glazed windows, an individual gas boiler, and also comes with a cellar for storage. A garage is available as an option for €30.000. Located in a pleasant, well-connected neighborhood, close to shops, schools, and public transport, this property perfectly combines comfort, functionality, and exceptional living environment. It will suit both couples and families looking for space, light, and an unbeatable view. A truly remarkable apartment — not to be missed! PEB > C CO2: 25 kg/(m².an) - 126 [kWhEP/(m².an)]. Don't miss our exclusive listings on WWW.WEINVEST.BE.

## General information

Type of property	Flat
Year of construction	1968
Condition of the building	Good
Number of facades	4
Floor of the property	22 on 26

### Indoor

Number of rooms	13
Living area	140 m²
Number of bedrooms	3
Number of bathrooms	1
Number of shower rooms	1
Number of toilets	1
Number of kitchens	1
Number of living rooms	1
Number of laundry rooms	1
Number of cellars	1

### Outdoor

Number of terraces	2
Terrace area	1: 31 m²
Orientation of the terrace	1: North-East 2: South-West

Number	of	garages

Equi	pment
+ 1	1

Armored door	•
Electricity connection	•
TV cables	•
Visiophone	•
Phone cables	•
Gas connection	•
Water connection	•
Sewer connection	•
Fire detection	•
Fully fitted kitchen	•
Janitor	•
Elevator	•

## Energy

DER report number

PEB report number	20252805-0000716066-1-09
Energy class	PEB C
Primary energy consumption	126 kwh/m².year
CO2 emission	25 kg
PVC frame	•
Gas heating	•
Individual heating	•



20252805-0000716066-1-00

1

# Characteristics

# Ehergy

Double glazing



## Urbanistic information

Flooding area No Flood risk

### Finances

Subject to VAT No

Cadastral income €2,626

# Photos











# Photos



















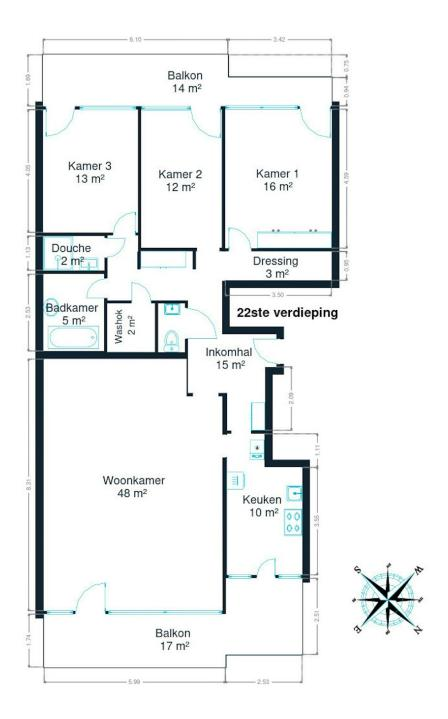
Discover all photos of this property on our website!





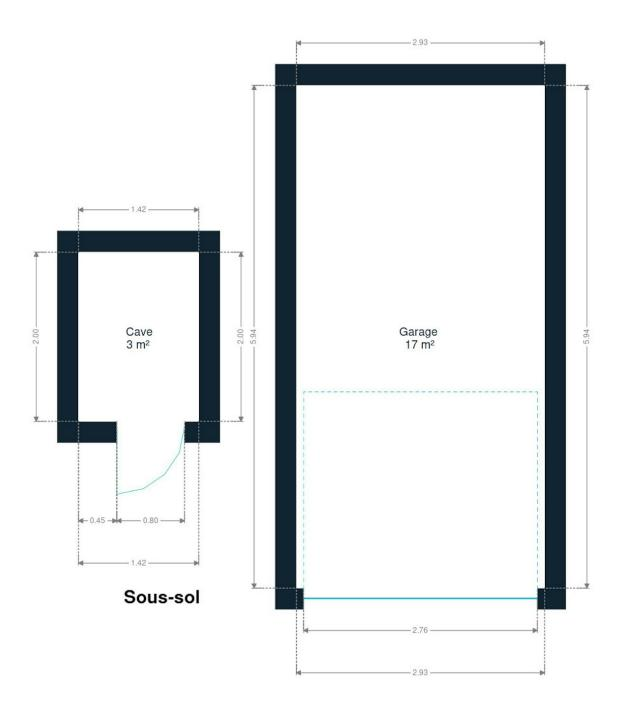
Les plans sont soumis à titre informatif et non contractuels.





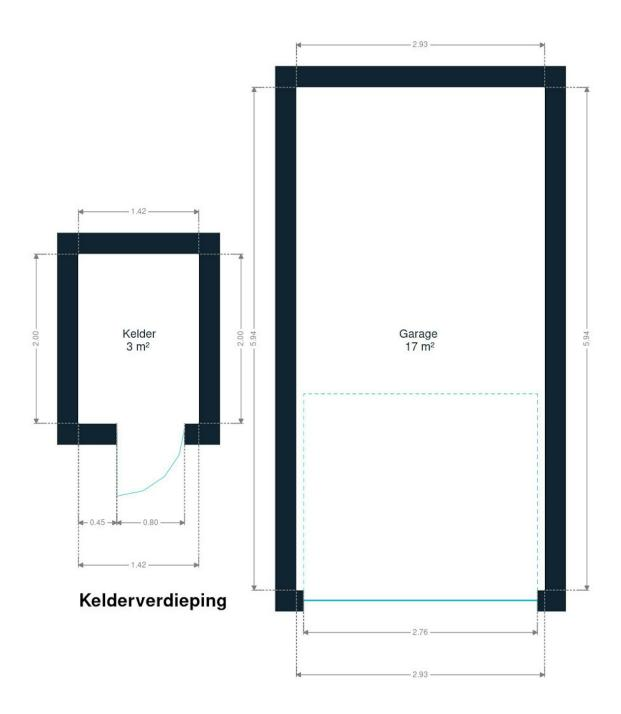
Plannen zijn louter informatief en niet contractueel.





Les plans sont soumis à titre informatif et non contractuels.





Plannen zijn louter informatief en niet contractueel.



### **Our Tips for a Successful Visit**



#### **BEFORE THE VISIT**



Carefully review this **brochure** of the property, where you will find all the necessary information to ensure that your essential criteria are well covered.

It is also strongly advised to make arrangements with your banker in advance to determine your lending capacity, so you can be adapt your search criteria if necessary.

## n'in

#### **ENVIRONMENT**

On the day of the visit, arrive a bit early to get familiar with the **neighborhood**. Check the proximity of shops, transportation, and services if it's important to you. Don't hesitate to **speak to the neighbors** and ask them some questions about the neighborhood.



#### LAYOUT

Ensure that the size and layout of the rooms align with your needs. Identify storage spaces and consider the possibilities for renovating the **basement** and **attic**, as well as the available facilities for your car or bike.



#### **ENERGY CONSUMPTION**

Familiarize yourself with the energy performance and energy-saving solutions in place. For this, the **PEB certificate** will be your best ally! It will provide you with a clear idea of the condition and age of various systems, the roof, insulation, and the type of glazing. You will also find valuable recommendations to further improve the energy efficiency.



#### **FOR CONDOMINIUMS**

If the property is part of an apartment building, it is referred to as a condominium. There are **common expenses** to be paid (operating and reserve funds). Inquire about the costs included in these charges: is it only for the maintenance of common areas, or does it also cover some provisions for your personal consumption? For an informed purchase, request the meeting notes of previous general meetings to know which works are planned or costs to be expected.





From the outside, inspect the condition of the facade, roof, frames, and windows. Inside, check the condition of load-bearing walls. Note that a small crack is not necessarily a concern, all buildings shift over the years. In case of moisture, make sure to distinguish between that caused by poor ventilation and structural dampness.

#### **CONVENIENCE**



During the visit, remember to check the water pressure and the compliance of the electrical system. Also, verify the presence of an adequate number of electrical outlets, water connections (especially for the washing machine), and internet, phone, and television connections. Finally, assess the sound insulation and the quality of the ventilation system.

#### **DOCUMENTATION**



Access to a series of documents that will give you an idea of the building's history can be useful, such as the **Dossier of Post-Interventions**, which lists all the work carried out by the owner. A visit to the municipality will provide you with all the necessary information.

### Calculating property costs

ON TOP OF THE PURCHASE PRICE

The purchase price of a property is increased by taxes and additional costs, known as notary fees. These costs include registration fees, administrative costs and fees related to the purchase. If you use a mortgage to finance your purchase, mortgage costs are also added.



On the website notaris.be/notaire.be you can easily do a first estimation of these costs. Please note, this is always an estimate. Contact your notary to find out the exact total amount.

Scan me



### More information about a purchase?

Our blog, written by real estate experts, will help you get your first property purchase off on the right foot.

weinvest.be The blog!

# Steps of buying a property

#### 1. DETERMINE YOUR BUDGET

Based on your real income, the bank will determine your borrowing capacity. Together with your initial capital (own funds), this forms your budget.

#### 3. MAKING AN OFFER

The owner can accept, refuse or counter-bid your offer. Be careful! Every offer is legally binding.

#### 5. FINANCING YOUR DREAM HOME

Here, too, it is important to negotiate with several banks. By contacting multiple banks you will obtain the best loan that suits your financial situation.

#### 7. NOTARIAL INVESTIGATION

Within a period of four months, the notary will carry out various fiscal, administrative and legal investigations. Once all information has been gathered, the deed of sale can be drawn up and reviewed.

#### 9. TRANSFER OF OWNERSHIP

After the registration in the mortgage office by the notary, you will receive the title deed of your property with the stamps from the tax authorities. Keep these well.



begin! Define your search criteria and save them so you will be informed when a property that meets your requirements comes on the market.

#### 4. NEGOTIATE

Ask your real estate agent or a trusted person to help you with this step. After the negotiations and initial signature, the sale is in principle final.

#### **6. SIGNING THE SALES AGREEMENT**

Once the financing is complete, the sales agreement can be signed. This makes the sale final. The agreement is signed by the estate agent or the notary.

+ You pay a deposit worth 5-10% of the purchase price.

#### 8. SIGNATURE OF THE SALES DEED

You sign the deed of sale at the notary's office. There you will also receive the keys to your new home. You can finally move in!

+ You pay the remaining amount plus registration fees and notarial/mortgage costs.





Congratulations!

